4

D

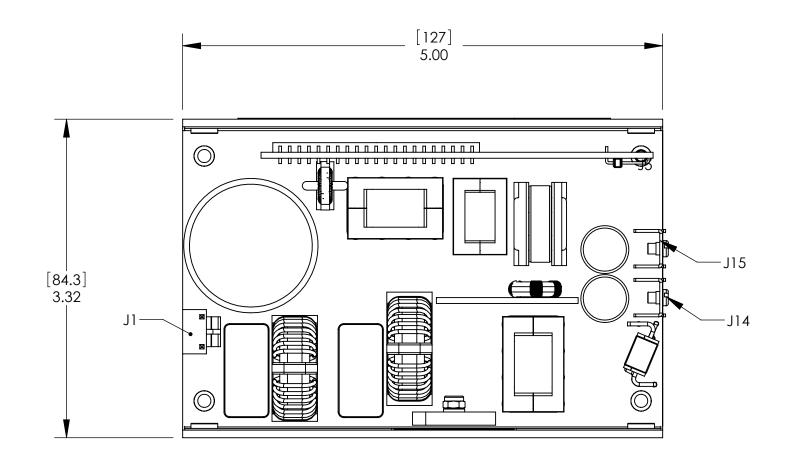
С

В

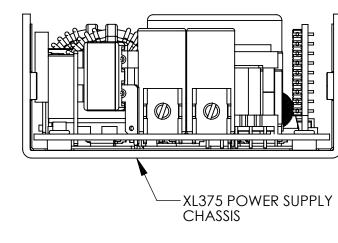
A

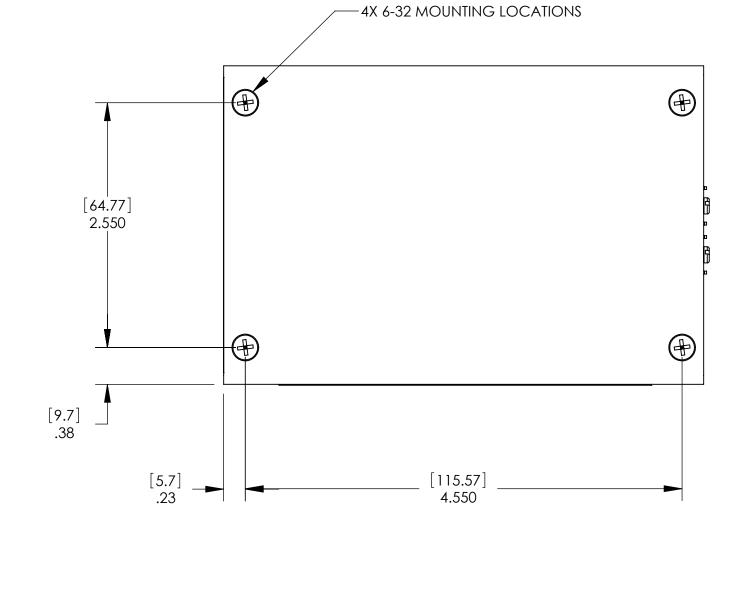
4

3











3

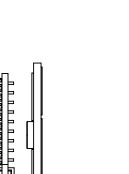
4

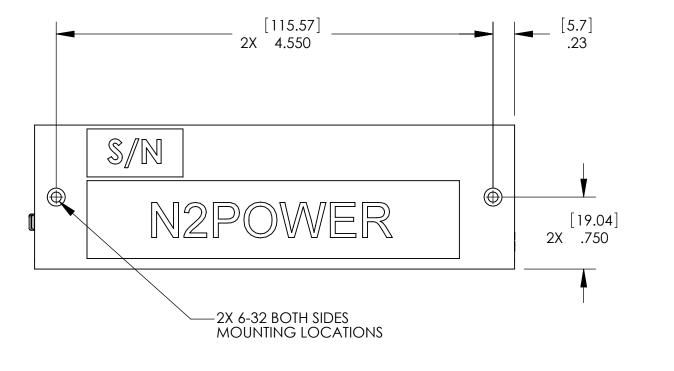
| REV. | | DESCRIPTION | DWN | СНК | DATE | APVD |
|------|------|--------------------------|-----|-----|------------|------|
| А | PROD | UCTION RELEASE | ESS | RAN | 05/16/2007 | RAN |
| A1 | CHAN | IGED FROM XL350 TO XL375 | ESS | RAN | 10/28/2008 | RAN |
| | | | | | | |
| | | | | | | |

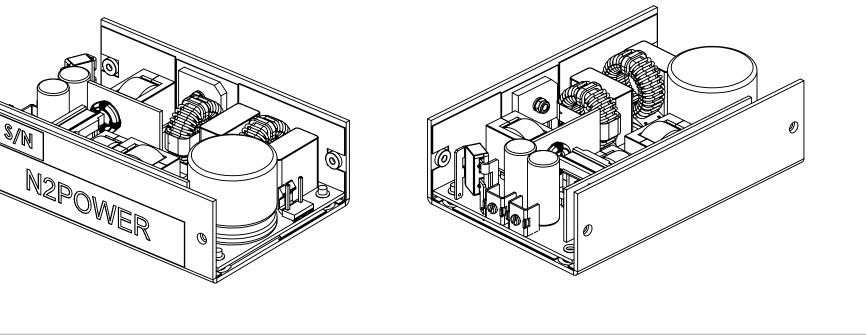


С

В







| | UNLESS OTHERWISE SPECIFIED DIMENSIONS ARE IN INCHES | APPROVALS | | DATE | | | | | | 1 | |
|---|--|-----------|-----|------------|--------------------------------|-----|---------|-------------------|-------|--------|---|
| | DEBURR AND BREAK ALL SHARP EDGES AND CORNERS .01R OR CHAMFER | MODELED | ESS | 05/16/2007 | N2Power A Qualstar Company | | | | | A | |
| | DIM. AND TOL. PER ANSI Y14.5 TOLERANCES ARE: | DETAILED | ESS | 05/16/2007 | DESCRIPTION XL375 POWER SUPPLY | | | | Y | | |
| | DECIMALS .XX ± .030 [.76MM] .XXX ± .007 [.178] | CHECKED | RAN | 05/16/2007 | SIZE DWG. NUMBER | | | | | REV. | _ |
| | ANGULAR ± 0° 30' | APPROVED | RAN | 05/16/2007 | C | | | | 4641 | A1 | |
| | DO NOT SCALE DRAWING | | | | SCALE | 1:1 | CAD FIL | _E: 704641.SLDDRW | SHEET | 1 OF 1 | |
| 2 | | | | | | | | 1 | | | _ |
| | | | | JUALE | 1.1 | |] | SHEEL | | | |